PUCK-2



ANTENNAS | PUCK-2

2 IN 1 LTE TRANSPORTATION & IOT/M2M ANTENNA

2X2 LTE (MIMO)





3200-3800 MHz







2x2 MIMO







4G LTE

Fire Resistant





- 2 in 1 high performance multi frequency
- 2G/3G/4G/LTE antenna (5G Ready)
- LTE (2 x MIMO)
- Wideband covers wide frequency band, incl. the CBRS band
- Ground plane independent
- Robust, vandal resistant and water proof (IP68) antenna
- Ideal for transportation, marine and IoT/M2M use
- Ultra-versatile mounting options for easy installation

70

Product Overview

Poynting's new PUCK range offers a small profile antenna for use in the IoT/M2M, Smart Meter, Smart Utilities, Transportation, Marine and the Agricultural/Farming markets. The PUCK-2 consists of a 2-in-1 antenna system within a single housing, featuring 2x2 MIMO LTE antennas (for 2G/3G/4G) that cover the 698MHz to 3800MHz band which includes the most popular international LTE bands. The PUCK exceeds the performance of many competitors due to the attention to design of this high-performance antenna. The radiation patterns of all radiating elements provide an excellent balance between omnidirectionality, pattern diversity and good radiation abilities at the desired elevation which is often overlooked in such a small size antenna. Despite its small size, this antenna provides excellent performance especially at the higher frequency bands where performance is critical for LTE throughput and connection stability. This antenna is designed so that both the LTE ports are connected to the router/device to ensure the best performance. Please see other derivatives of the PUCK range that are more suitable for a SISO application.

Features

- Small & Low-Profile (100mm x h 36mm)
- Careful mechanical design provides ruggedness, corrosion, water, dust resistance (IP68)
- Fire Resistant (complies with ECE-R 118.02)
- **UV Stable Enclosure**
- Ground plane independent performs consistently with and without a ground plane
- 5G Ready; includes 3.2GHz to 3.8GHz CBRS Band
- Easy installation; multi implementation options (as standard)
 - Spigot Mount
 - Magnetic Mount
 - Adhesive Tape Mount
 - **Bracket Mount**

Application Areas

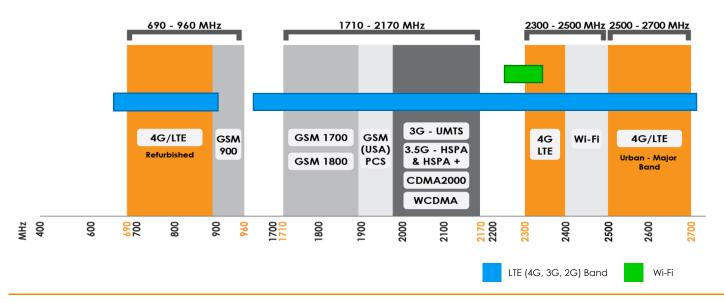
- Smart Utilities: Smart Power, Gas & Water Metering
- Smart Buildings: Climate control, access control, security, irrigation
- Digital Signage
- Warehouses & Logistic systems
- Industrial factory automation, robotic machinery and other M2M systems
- Transport (Busses, Utility & Public Safety)
- Mining Vehicles & Machinery communications, telemetry and automation (M2M & IoT)
- Agricultural machinery
- Marine: small boats, yachts near to coastlines or inner waters.





Frequency Bands – Cellular & Wi-Fi

The PUCK-2 is suitable for the following Cellular frequency bands | 690-960 MHz | 1710-2170 MHz | 2300-2500 MHz | 2500-2700 MHz | 3200-3800 MHz | and the following Wi-Fi frequency bands | 2400-2500 MHz |



Antenna Overview

	(P)
Ports	2
SISO / MIMO	2x2 MIMO
Frequency Bands	690 MHz - 3800 MHz
Peak Gain	6 dBi
Coax Cable Type	RTK-031
Coax Cable Length	2m
Connector Type	SMA Male



Electrical Specifications - Cellular

690-960 MHz Frequency bands: 1710-2700 MHz 3200-3800 MHz

Gain (max) Port 1 & 2: 6 dBi

VSWR Port 1 & 2: ≤2.5:1 over 85% of the band

Feed power handling: 10 W

Input impedance: 50 Ohm (nominal)

Polarisation: Linear Vertical

0.45 dB/m @ 900 MHz 0.71 dB/m @ 2000 MHz

Coax cable loss: 0.71 dB/m @ 2000 MHz 0.79 dB/m @ 2500 MHz 0.9 dB/m @ 3000 MHz

DC Short: Yes

Coax Cable & Connector Type -Cellular

Cable length: 2m ±5%

Coax cable type: RTK-031

Connector type: SMA (Male)

*The coax cables & connectors are factory mounted to the antenna

Product Box Contents

Antenna: A-PUCK-0001-V1-01

Threaded Spigots (Up to 60mm Clamping thickness), Adhesive Surface

Mounting & Magnetic Mount

Ordering Information

Commercial name: PUCK-2

Order product code: A-PUCK-0002-V1-01

EAN number: 6009880915217

Mechanical Specifications

Product dimensions Ø99.3 mm x 36 mm

Packaged dimensions: 150 mm x 150mm x 120mm

Weight: 0.376kg

Packaged weight: 0.507kg

Radome material: PC+ABS (Halogen free)

Radome colour: Pantone Black

Mounting Type: Ø20 Threaded Spigot, Pole, Wall, Surface and

Magnetic mount

Environmental Specifications, Certification & Approvals

Wind Survival: <220 km/h

Temperature Range (Operating): -40°C to +80°C

Environmental Conditions: Outdoor/Indoor

Water ingress protection ratio/standard: IP 68 – 30 minutes up to 1.5m

Salt Spray: MIL-STD 810F/ASTM B117

Operating Relative Humidity: Up to 98%

Storage Humidity: 5% to 95% - non-condensing

Storage Temperature: $-40^{\circ}\text{C} \text{ to } +80^{\circ}\text{C}$

Enclosure Flammability
UL 94-HB, ECE-R118.02 Certified cables

Rating:

Impact resistance: IK 10

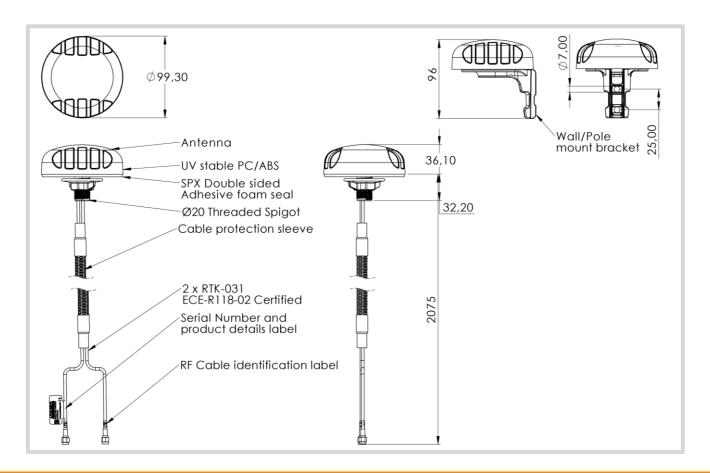
Product Safety & Complies with CE and RoHS standards,





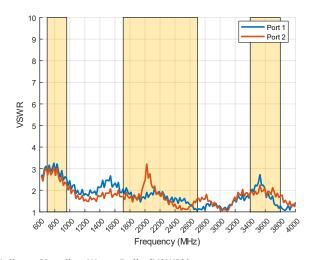


Technical Drawings



Antenna Performance Plots

VSWP: Cellular Antenna

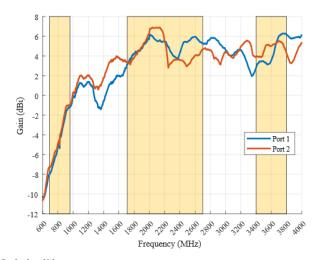


Voltage Standing Wave Ratio (VSWR)*

VSWR is a measure of how efficiently radio-frequency power is transmitted from a power source, through a transmission line, into a load. In an ideal system, 100% of the energy is transmitted which corresponds to a VSWR of 1:1.

The PUCK-2 delivers superior performance across all bands with a VSWR of ≤2.5:1 over 85% of the band

Gain: Cellular Antenna



Gain in dBi

6 dBi is the peak gain across all bands from 690-960, 1710-2700 & 3400-3800 MHz

Peak Gain @ different bands:

Peak Gain @ different bands:

Peak Gain @ different bands:

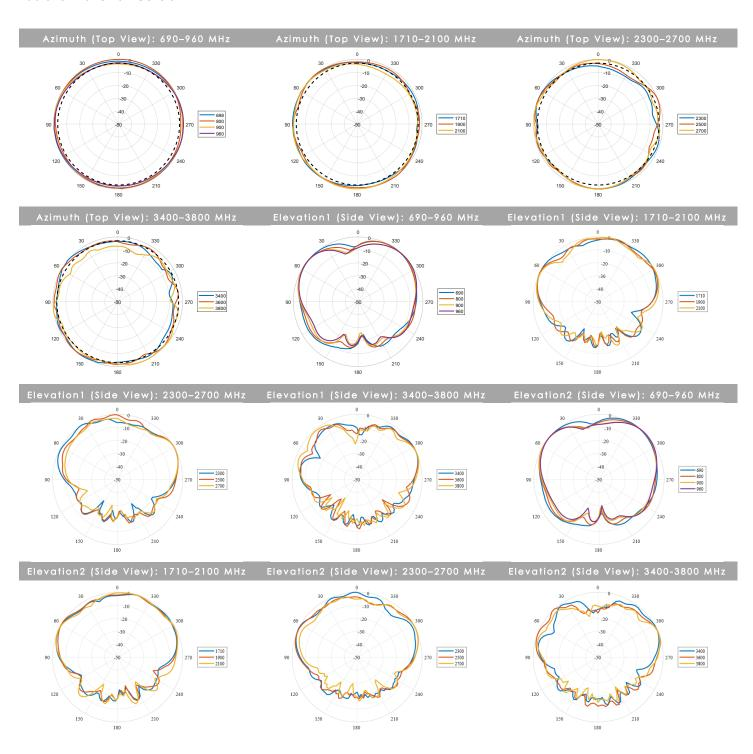
1 dBi @690-960MHz
6.0 dBi @ 1710-2700MHz
6.0 dBi @3400-3800MHz

^{*}Measured with 2m low loss cable

^{*}Measured with 50Ω load terminated to unused port



Radiation Patterns – Cellular





Mounting Options

Many Mounting Possibilities – included as standard

Poynting's new PUCK antenna range provides easy installation with the multiple mounting options. This includes as standard:

- Spigot Mount two different lengths included (40mm & 80mm)
- Vertical Pole mount (inner & outer mounting for smaller and larger poles)
- Horizontal Pole Mount (e.g. marine rails)
- Magnetic Mount
- Surface Mount (Double Sided Tape)
- Wall Mount



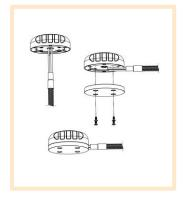
Spigot Mount

Removable 40mm & 80mm threaded spigot (included)



Vertical Pole Mount

Pole/Wall Mounting bracket (included)



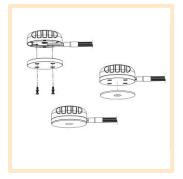
Magnetic Mount

Magnetic Base (included)
For temporary and low
mobility installations.



Horizontal Pole Mount

Pole/Wall Mounting bracket (included)



Surface Mount

Adhesive Surface Mounting (included) or can also be directly secured with longer M4 bolts (not included) to the female threaded inserts located in the antenna base



Wall Mount

Pole/Wall Mounting bracket (included)



Additional Accessories

See accessories technical specifications on www.poynting.tech

Contact Poynting

Poynting Antennas (Pty) Ltd - Head Office Unit 4, N1 Industrial Park Landmarks Avenue, Samrand, 0157 South Africa

Phone: +27 (0) 12 657 0050 **E-mail:** sales@poynting.co.za

Poynting Europe

Regus Business Center Neue Messe Riem Kronstadter Straße 4 81677 München Germany

Phone: +49 89 208026538

E-mail: sales-europe@poynting.tech